

ECONOMIC ACTIVITY 2016



- What was the amount of exports of goods?
- How many non-financial companies were in activity?
- How many overnight stays of non-residents?





NATIONAL ACCOUNTS

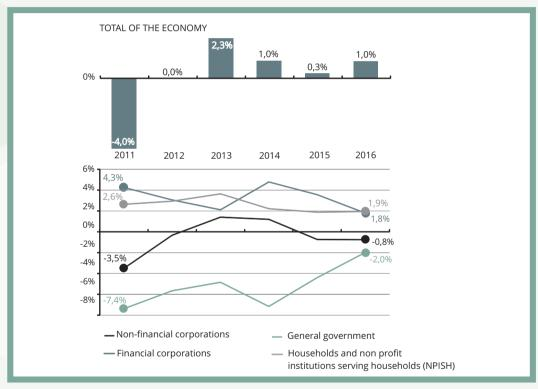
The Gross Domestic Product (GDP) increased **1,5%** in volume, and amounted to 185 180 millions €

The **GDP** per capita was

17 934 €

3,3% than in 2015

Net lending (+) / Net borrowing (-) of the national economy, as a percentage of GDP



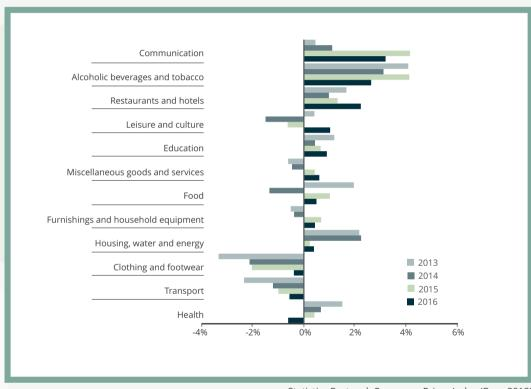
Statistics Portugal, National accounts

PRICES

The inflation rate (consumer price index) was 0,6%

The House Price Index (HPI) increased 7,1%

Inflation rate by classes of expenditure



Statistics Portugal, Consumer Prices Index (Base 2012)

LABOUR MARKET



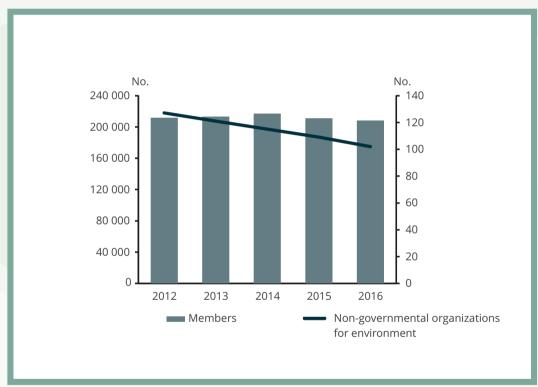
ENVIRONMENT

The non-governmental organizations for environment invested

667 thousand €

50,0% than in 2015

Non-governmental organizations for environment and members

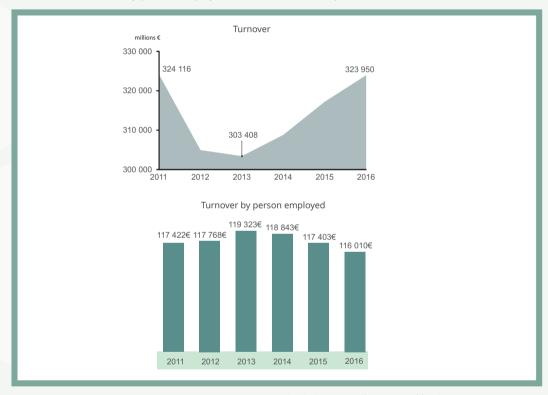


Statistics Portugal, Non-governmental environment organizations survey

ENTERPRISES



Turnover and turnover by person employed, of non-financial companies

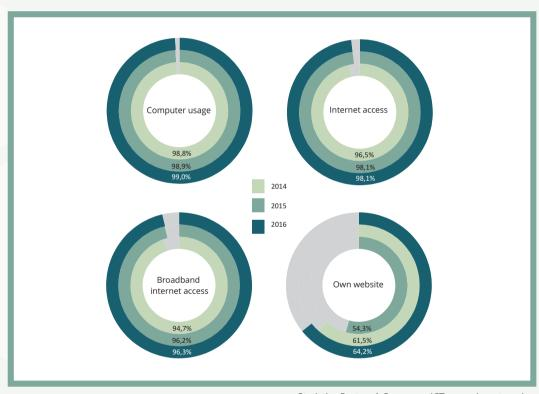


Statistics Portugal, Integrated business accounts system

INNOVATION AND KNOWLEDGE



Information society indicators of enterprises with 10 and more persons employed



Statistics Portugal, Survey on ICT usage in enterprises

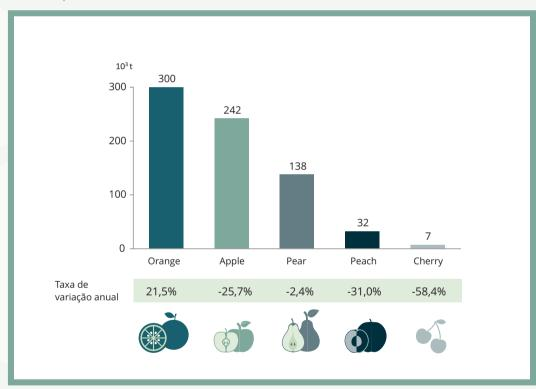
AGRICULTURE

The cultivated area of the autumn/winter cereal was

140 thousand ha


This area was the lowest since that there are statistical records

Main fruits production, 2016

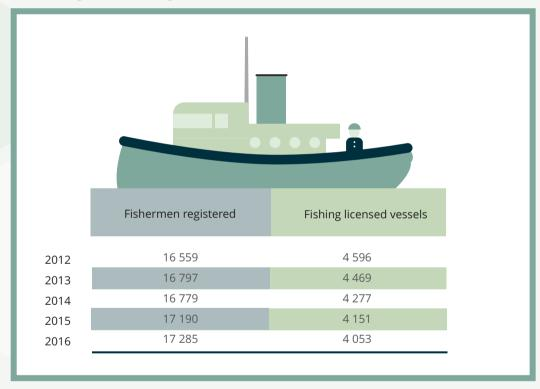


Statistics Portugal, Vegetable production statistics

FISHING



Fishermen registered and fishing licensed vessels

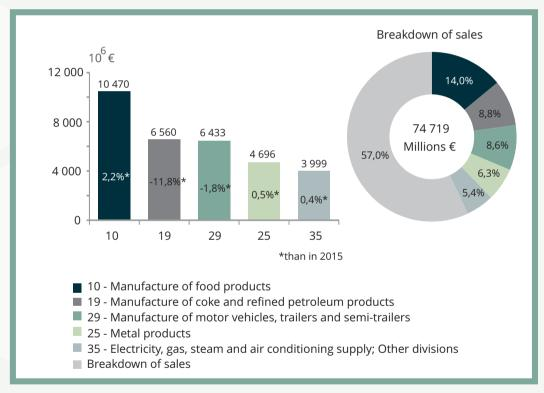


General Directorate of Natural Resources, Safety and Maritime Services; Statistics Portugal, Survey on the enrolled fishermen by fishing segment

INDUSTRY AND ENERGY

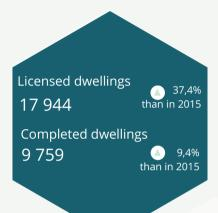


Main sales of industrial products (Divisions CAE Rev.3), 2016

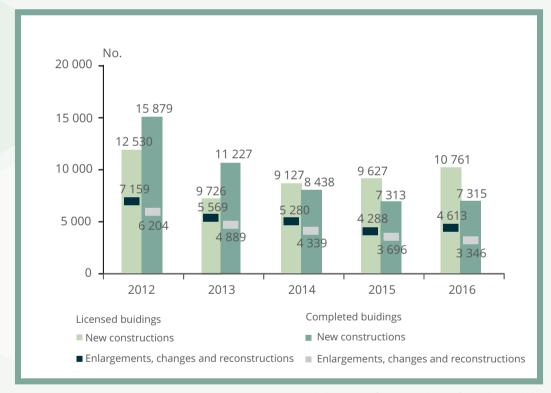


Statistics Portugal, Annual Survey on Industrial Production (Prodcom Survey)

CONSTRUCTION AND HOUSING



Licensed and completed buildings by type of project

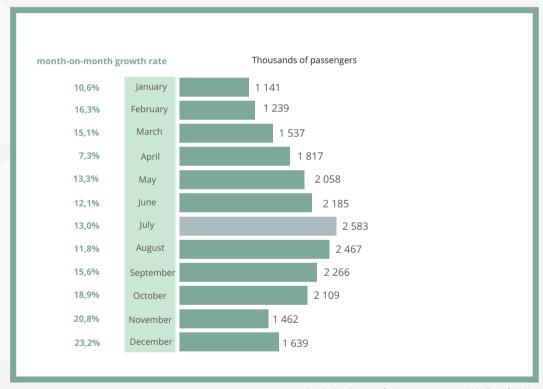


Statistics Portugal, Construction and Housing Statistics

TRANSPORT



Disembarked passengers in the national airports monthly and month-on-month growth rate, 2016



Statistics Portugal, Airports survey; ANAC and ANA

TOURISM

The net bed occupancy rate was 46,4%

+2,7 p.p. than in 2015

The total of the overnights stays in tourism accommodation was 59,4 Millions

11,6% than in 2015

Revenue per available room (Rev Par) and overnight stays in tourism accommodation, 2016



Statistics Portugal, Guests stays and other data on hotel activity survey

■ INTERNATIONAL TRADE

The exports of goods amounted

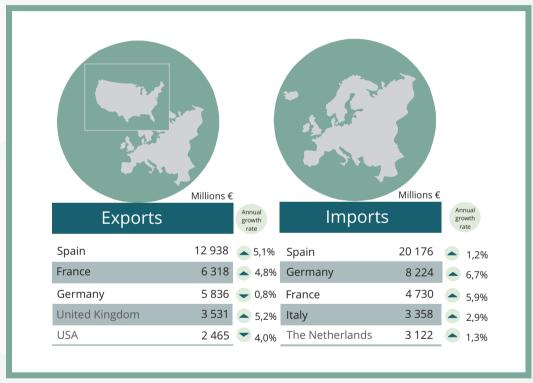
50 022 millions €

0,8% than in 2015

The imports stood at 61 243 millions €

1,5% than in 2015

Exports and imports of goods by the main countries of destination/origin, 2016



Statistics Portugal, Statistics on external trade of goods

STATISTICS PORTUGAL

DISSEMINATION UNIT

Av. António José de Almeida, 2

1000-043 LISBOA

PORTO DELEGATION Edifício Scala - Rua do Vilar, 235 4050-626 PORTO

COIMBRA DELEGATION
Rua Aires de Campos,
Casa das Andorinhas
3000-014 COIMBRA

ÉVORA DELEGATION Rua Miguel Bombarda, 36 7000-919 ÉVORA

FARO DELEGATION Rua Cândido Guerreiro, 43-3º Fte 8000-318 FARO



+ 351 218 440 695 (international calls)

www.ine.pt

ISSN 1646-2599 ISBN 978-989-25-0407-0

