



31 March 2020

Monthly Employment and Unemployment Estimates February 2020

January's unemployment rate stood at 6.7% and the February's one (provisional) at 6.5%

In January 2020, the unemployment rate stood at 6.7%, remaining unchanged from the previous month and increasing by 0.2 percentage points (pp) from three months before and from the same month of 2019. That value corresponds to a downwards revision of 0.2 pp of the provisional estimate released one month ago.

In comparison to the previous month, the unemployed population has increased by 1.8 thousand people (0.5%) and the employed population has increased by 8.1 thousand people (0.2%).

The provisional unemployment rate estimate for February 2020 was 6.5%, down 0.2 pp from the previous month's level.

The information in this Press release does not yet reflect the current situation determined by the pandemic Covid-19. It is possible that the analysed trends may change. Nonetheless, the information available today is useful to establish a reference to assess future developments. Despite the circumstances, Statistics Portugal will try to maintain the statistical production and release calendar, although some adjustments might occur associated with the impact of the pandemic in obtaining primary information.

For this reason, Statistics Portugal asks for the best collaboration by firms, households and public entities in answering to Statistics Portugal's requests to obtain information, using Internet and telephone as alternative channels to face-to-face contacts. In fact, the quality of official statistics, particularly its ability to identify the impacts of the Covid-19 pandemic, depends crucially on this collaboration that Statistics Portugal is grateful for in advance.

Monthly Employment and Unemployment Estimates Main indicators									
		Seasonally adjusted data							
	Unit	Jan 2019	Feb 2019	Oct 2019	Nov 2019	Dec 2019	Jan 2020	Feb 2020 (p)	
Active population (15 to 74) Employed population (15 to 74) Unemployed population (15 to 74)	Thousands	5,186.2 4,846.5 339.7	5,183.7 4,847.5 336.2	5,203.6 4,866.4 337.2	5,202.7 4,855.8 346.9	5,193.9 4,846.1 347.8	5,203.9 4,854.2 349.6	5,182.5 4,846.2 336.3	
Employment rate (15 to 74) Unemployment rate (15 to 74)	%	62.3 6.5	62.4 6.5	62.7 6.5	62.5 6.7	62.4 6.7	62.4 6.7	62.3 6.5	

Source: Statistics Portugal, Labour Force Survey.

Note: (p) - Provisional estimates.

⁽¹⁾ In the estimates published on this Press Release, obtained as described in the technical note (annex), it was considered the population aged 15 to 74 and the values were seasonally adjusted (unless otherwise stated).







A. Employed population and employment rate (1)

In January 2020, the employed population estimate was 4,854.2 thousand people, having increased by 0.2% (8.1 thousand) from the previous month and decreased by 0.2% (12.2 thousand) from three months before (October 2019). When compared with the same month of 2019, it has increased by 0.2% (7.7 thousand). That value corresponds to a downwards revision of 0.1% (4.5 thousand) of the provisional estimate released a month ago.

In February 2020, the provisional estimate for the employed population, which stood at 4,846.2 thousand people, has decreased by 0.2% both from the previous month and from three months before (8.0 thousand and 9.6 thousand, respectively), having decreased by 1.3 thousand (which corresponds to a nearly null relative change) from the same period of 2019.

The employment rate – estimated at 62.3% – has decreased by 0.1 percentage points (pp) from the previous month, by 0.2 pp from three months before and by 0.1 pp from February 2019.

Figure 1: Employed population and employment rate (seasonally adjusted data) 5.400 64 62 5.200 5.000 60 4.800 58 56 4 600 4.400 54 4.200 52 0 0 Feb-98
Feb-00
Feb-01
Feb-01
Feb-03
Feb-03
Feb-03
Feb-03
Feb-03
Feb-03
Feb-11
Feb-11
Feb-11
Feb-11
Feb-11
Feb-11
Feb-11
Feb-11
Feb-11 Employed population (thousands) - Left axis ---- Employment rate (%) - Right axis

Note: The February 2020 estimates are provisional.

B. Unemployed population and unemployment rate

In January 2020, the unemployed population estimate was 349.6 thousand people, having increased by 0.5% (1.8 thousand) from December 2019, by 3.7% (12.4 thousand) from October 2019 (three months before) and by 2.9% (9.9 thousand) by comparison to January 2019. That value corresponds to a downwards revision of 2.5% (9.0 thousand) of the provisional estimate released a month ago.

In February 2020, the unemployed population – estimated provisionally at 336.3 thousand people – has decreased by 3.8% (13.3 thousand) from the previous month (January 2020) and by 3.1% (10.6 thousand) from three months before (November 2019), remaining practically unchanged when compared to one year before.

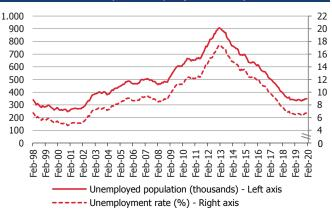
The unemployment rate of January 2020 stood at 6.7%, which corresponds to a downwards revision of 0.2 pp of the provisional estimate released one month ago. That unemployment rate remained unchanged from the previous month and has increased by 0.2 pp both from October and January 2019.

In February 2020, the provisional estimate for the unemployment rate was 6.5% and it has decreased by 0.2 pp from the previous month's level and from three months before, remaining unchanged from February 2019.

The youth unemployment rate stood at 19.5%, the same value as in the previous month. The adults' unemployment rate estimate was 5.5%, which corresponds to a decrease of 0.2 pp from the previous month.



Figure 2: Unemployed population and unemployment rate (seasonally adjusted data)



Note: The February 2020 estimates are provisional.

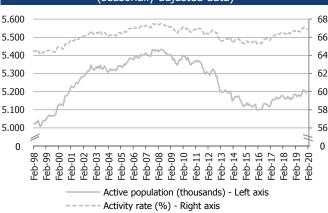
C. Active population and activity rate

In January 2020, the active population – estimated at 5,203.9 thousand people – has increased by 0.2% (10.0 thousand) from December 2019 and remained practically unchanged from three months before, having increased by 0.3% (17.7 thousand) from the same month of 2019. That value represents a downwards revision of 0.3% (13.4 thousand) of the provisional one released a month ago.

In February 2020, the provisional estimate for the active population was 5,182.5 thousand people, having decreased by 0.4% (21.4 thousand) from the previous month, by 0.4% (20.2 thousand) from three months before (November 2019) and by 1.2 thousand (which corresponds to a nearly null relative change) from the same period of 2019.

The activity rate, which stood at 66.6%, has decreased by 0.3 pp from the previous month's level, by 0.4 pp from three months before (November 2019) and by 0.1 pp from February 2019.

Figure 3: Active population and activity rate (seasonally adjusted data)



Note: The February 2020 estimates are provisional.

In summary (Figure 4), in January 2020, the active population monthly increase (10.0 thousand) was due to the increase in the employed population (8.1 thousand) and in the unemployed population (1.8 thousand).

Comparing to three months before, the active population nearly null change resulted from the increase observed in the unemployed population (12.4 thousand) having been almost matched the decrease in the employed population (12.2 thousand).

From January 2019, the active population increase (17.7 thousand) was explained by the increases verified both in the employed population (7.7 thousand) and in the unemployed population (9.9 thousand).

Figure 4: Change in the active, employed and unemployed population in January 2020 (seasonally adjusted data)

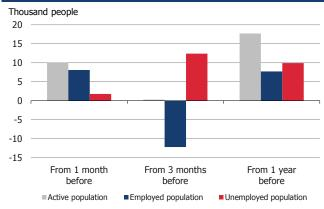






Table 1: Active population and active rate by sex and age group (15 to 74)											
		Seasonally adjusted data					Not seasonally adjusted data				
	Feb 2019	Nov 2019	Dec 2019	Jan 2020	Feb 2020 (p)	Feb 2019	Nov 2019	Dec 2019	Jan 2020	Feb 2020 (p)	
					Thous	ands					
Active population (15 to 74)	5,183.7	5,202.7	5,193.9	5,203.9	5,182.5	5,166.8	5,200.4	5,178.4	5,181.3	5,165.4	
Men (15 to 74)	2,623.7	2,618.2	2,617.2	2,624.4	2,613.4	2,611.4	2,619.1	2,608.2	2,612.1	2,601.2	
Women (15 to 74)	2,560.0	2,584.5	2,576.7	2,579.5	2,569.0	2,555.4	2,581.3	2,570.2	2,569.2	2,564.2	
Youth (aged 15 to 24)	369.7	374.8	372.4	371.4	366.6	366.5	377.0	371.7	370.3	363.2	
Adults (aged 25 to 74)	4,813.9	4,827.9	4,821.5	4,832.5	4,815.9	4,800.3	4,823.4	4,806.7	4,811.0	4,802.2	
		%									
Active rate (15 to 74)	66.7	67.0	66.9	66.9	66.6	66.5	67.0	66.7	66.6	66.4	
Men (15 to 74)	70.7	70.6	70.6	70.7	70.4	70.3	70.7	70.4	70.4	70.1	
Women (15 to 74)	63.0	63.7	63.5	63.4	63.1	62.9	63.6	63.3	63.1	63.0	
Youth (aged 15 to 24)	33.9	34.4	34.2	33.9	33.5	33.6	34.6	34.1	33.8	33.2	
Adults (aged 25 to 74)	72.0	72.3	72.2	72.3	72.0	71.8	72.3	72.0	72.0	71.8	

Source: Statistics Portugal, Labour Force Survey.

Notes: (p) - Provisional estimates.

Table 2: Employed population and employment rate by sex and age group (15 to 74)												
		Seasonally adjusted data					Not seasonally adjusted data					
	Feb 2019	Nov 2019	Dec 2019	Jan 2020	Feb 2020 (p)	Feb 2019	Nov 2019	Dec 2019	Jan 2020	Feb 2020 (p)		
	Thousands											
Employed population (15 to 74)	4,847.5	4,855.8	4,846.1	4,854.2	4,846.2	4,813.1	4,848.0	4,817.6	4,815.4	4,811.6		
Men (15 to 74)	2,472.6	2,462.7	2,453.8	2,457.4	2,457.1	2,453.1	2,461.1	2,439.1	2,437.6	2,437.5		
Women (15 to 74)	2,374.8	2,393.1	2,392.3	2,396.8	2,389.1	2,360.0	2,386.9	2,378.5	2,377.8	2,374.1		
Youth (aged 15 to 24)	307.7	305.0	302.9	299.1	295.1	301.9	303.6	298.9	295.5	289.2		
Adults (aged 25 to 74)	4,539.8	4,550.7	4,543.2	4,555.1	4,551.1	4,511.2	4,544.4	4,518.7	4,519.9	4,522.4		
	%											
Employment rate (15 to 74)	62.4	62.5	62.4	62.4	62.3	61.9	62.4	62.0	61.9	61.8		
Men (15 to 74)	66.6	66.4	66.2	66.2	66.2	66.1	66.4	65.8	65.7	65.7		
Women (15 to 74)	58.5	59.0	58.9	58.9	58.7	58.1	58.8	58.6	58.4	58.3		
Youth (aged 15 to 24)	28.2	28.0	27.8	27.3	27.0	27.7	27.9	27.4	27.0	26.4		
Adults (aged 25 to 74)	67.9	68.2	68.1	68.1	68.1	67.5	68.1	67.7	67.6	67.6		

Source: Statistics Portugal, Labour Force Survey.

Note: (p) - Provisional estimates.





	Seasonally adjusted data				Not seasonally adjusted data					
	Feb 2019	Nov 2019	Dec 2019	Jan 2020	Feb 2020 (p)	Feb 2019	Nov 2019	Dec 2019	Jan 2020	Feb 2020 (p)
	·	Thousands								
Unemployed population (15 to 74)	336.2	346.9	347.8	349.6	336.3	353.6	352.4	360.8	366.0	353.8
Men (15 to 74)	151.0	155.5	163.4	166.9	156.4	158.2	158.0	169.1	174.5	163.6
Women (15 to 74)	185.2	191.4	184.4	182.7	179.9	195.4	194.4	191.7	191.4	190.1
Youth (aged 15 to 24)	62.1	69.8	69.5	72.3	71.5	64.6	73.4	72.8	74.9	74.0
Adults (aged 25 to 74)	274.1	277.1	278.3	277.4	264.8	289.1	279.0	288.0	291.1	279.8
					9/	o .				
Unemployment rate (15 to 74)	6.5	6.7	6.7	6.7	6.5	6.8	6.8	7.0	7.1	6.8
Men (15 to 74)	5.8	5.9	6.2	6.4	6.0	6.1	6.0	6.5	6.7	6.3
Women (15 to 74)	7.2	7.4	7.2	7.1	7.0	7.6	7.5	7.5	7.4	7.4
Youth (aged 15 to 24)	16.8	18.6	18.7	19.5	19.5	17.6	19.5	19.6	20.2	20.4
Adults (aged 25 to 74)	5.7	5.7	5.8	5.7	5.5	6.0	5.8	6.0	6.1	5.8

Source: Statistics Portugal, Labour Force Survey.

Notes: (p) - Provisional estimates.



TECHNICAL NOTE

Labour Force Survey

The main purpose of the Labour Force Survey is to characterise the population in terms of the labour market. It is a quarterly sample survey, addressed to families occupying the same dwelling in the national territory, which makes available quarterly and annual data.

Most of the characteristics observed in this survey report to the situation in one pre-defined week (from Monday to Sunday), known as reference week. The reference weeks are uniformly distributed throughout the quarters and years. The interviews usually take place in the week following the reference week.

The information is obtained directly, through computer-assisted interview, by using a mixed data collection mode: the initial interview is done face-to-face by an interviewer visiting the household and the other five interviews are done by telephone, if certain requirements are met.

Published data were calibrated by using the population estimates calculated from the final results of Census 2011.

Monthly Employment and Unemployment Estimates

In 2014, Statistics Portugal initiated a monthly release of Labour Force Survey estimates for the main labour market indicators in addition to the usual quarterly estimates releases.

With this initiative, Statistics Portugal intends to provide to users monthly updated information on labour market recent developments, allowing, at the same time, a more complete reading picture than that provided so far by Eurostat in its monthly releases of the unemployed population and unemployment rate estimates for Portugal. With this dissemination, Statistics Portugal satisfies also a specific requirement from the PEEIs (Principal European Economic Indicators).

Taking advantage of the continuous nature of the Labour Force Survey collection process, it is possible to monthly obtain estimates related to successive sets of three months (moving quarters), assuring consistency with the quarterly released estimates.

The monthly estimates refer to *centred* moving quarters, where the reference month (m) corresponds to the central month of each moving quarter. In fact, the reference month of each Press Release corresponds to the central month of the quarter composed by m-1, m and m+1 months. As a consequence, the monthly changes are calculated on values that contain common months. Therefore, the comparison of moving quarters without common months should be done in relation to reference months three months earlier.

The option for disseminating centred moving quarters series aimed at avoiding delays in the detection of turning points in the economic cycle that arise from the use of simple moving averages, but it implies that the estimates for the latest released moving quarter are provisional (see "Revisions" section below).

As estimates of centred moving quarters, the values (not seasonally adjusted) of the reference months February, May, August and November of each year correspond to the estimates of the 1^{st} , 2^{nd} , 3^{rd} and 4^{th} natural quarters, respectively, whose results are published and analysed with greater detail in the quarterly releases of the Labour Force Survey estimates.

The estimates for the last reference month are always provisional, as they correspond to a moving quarter where for the third month the data collection is not completed yet. In fact, for the first two months (m-1 and m) the data collection from the Labour Force Survey is already completed, while for the third month (m+1) only partially collected data are available.

In this context, in each monthly Press Release the provisional estimates for the reference month and the definitive estimates for the previous months are published.

(to be continued)





(continuation)

Information available

The data series selected for monthly releases refer to both employed and unemployed population, by sex and age group, and to the corresponding rates. In relation to these data series, it should be noted the following:

- For the purpose of creating long monthly data series needed for subsequent adjustment of seasonality, the two latest data series of the Labour Force Survey (from 1998 to 2010; from 2011 onwards) were previously linked.
- Unless otherwise stated, the data series analysed in this Press Release are seasonally adjusted. For this reason, the analysis focuses on the comparison with the most recent periods. As agreed, Eurostat started using these estimates in its unemployment monthly releases. The original data series (not seasonally adjusted; as in the Statistics Portugal quarterly releases), are available in Tables 1 and 2 of the annex and at the Statistics Portugal Portal (www.ine.pt).
- The indicators analysed in this Press Release were calculated for the age subgroup of those aged 15 to 74 (as in the Eurostat News Release), which differs from the criterion adopted at the Statistics Portugal quarterly releases (people aged 15 and over, in line with the concepts in force of the International Labour Organization).

The back series for all the released and analysed indicators in this Press Release, since February 1998 (quarter from January to March 1998), are available at the Statistics Portugal Portal.

Due to rounding, totals may not correspond exactly to the sum of the parts.

Revisions

The monthly released data are subject to revisions, as previously mentioned. The revisions come from obtaining the definitive estimates for the previous month (moving quarter) due to the conclusion of its last month collection process. In addition, the revisions also come from the updating of the seasonally adjusted data series whenever a new observation is added. Therefore, in each Press Release the not seasonally adjusted definitive estimates for the previous reference month are published.

The impact of those revisions, measured by the difference between the estimates now released for January 2020 (definitive estimates) and the ones for that month published in the last Press Release, is the following:

Revision of January 2020 estimates - main indicators										
	Unit	Seasonally adjusted data	Not seasonally adjusted data							
Active population (15 to 74)		- 13.4	- 11.4							
Employed population (15 to 74)	Thousands	- 4.5	- 3.2							
Unemployed population (15 to 74)		- 9.0	- 8.1							
Employment rate (15 to 74)		0.0	0.0							
Unemployment rate (15 to 74)		- 0.2	- 0.1							
Men's unemployment rate (15 to 74)	n n	- 0.1	- 0.1							
Women's unemployment rate (15 to 74)	p.p.	- 0.1	- 0.2							
Youth unemployment rate (15 to 24)		0.2	0.1							
Adults' unemployment rate (25 to 74)		- 0.2	- 0.1							

In January 2020, the downwards revision (-0.2 pp) of the seasonally adjusted unemployment rate was followed by an also downwards revision for adults (-0.2 pp), men and women (-0.1 pp in both), while the rate for young people had an upwards revision (+0.2 pp). The downwards revision of the unemployment rate was followed by a downwards revision of the unemployed population (-2.5%; -9.0 thousand) and by an also downwards revision of the employed population (-0.1%, -4.5 thousand).

(to be continued)



(continuation)

Some concepts

Unemployed: person aged 15 and 74 who, during the reference period, was simultaneously in the following situations:

- without work, i.e. was not in paid employment or self-employment;
- seeking work, i.e. had taken specific steps in a specified recent period (reference period or the three previous weeks) to seek paid employment or self-employment; and
- currently available for work, i.e. was available for paid employment or self-employment during the reference period.

Employed: person aged 15 and over who, during the reference period, was in one of the following situations:

- did any work for pay or profit for at least one hour, including a familiar gain in money or gender;
- was not working but had jobs from which was temporarily absent;
- had a business, but was temporarily not working for a specific reason;
- was in a pre-retirement situation while working.

Unemployment rate: ratio between the unemployed population and the labour force.

U.R. (%) = (Unemployed population / Labour force) x 100

Employment rate (15 and over): ratio between the employed population and the working age total population (15 and over).

E.R. (%) = (Employed population / Total population 15 and over) \times 100

For the indicators selected for monthly dissemination, it was considered the age subgroup of those aged 15 to 74.

For a more detailed definition of the concepts and methodological features of this statistical operation, consult the <u>Labour Force Survey</u> or the <u>Monthly Employment and Unemployment Estimates</u> methodological documents (both only in Portuguese) available at the Statistics Portugal website.

Next Press Release:

29 April 2019: "Monthly Employment and Unemployment Statistics – March 2020".

30 April 2019: Eurostat News Release.