



19 October 2021

Transport Activities

August 2021 – Air Transport Flash Statistics

Passenger air transport kept growth trend in August but recorded a 40% decrease compared to the same month before the pandemic

In **August 2021,** there was a movement of 3.9 million passengers at national airports and the movement of freight and mail totalled 16.1 thousand tonnes (+76.3% and +55.3%, vis-à-vis August 2020, respectively).

Compared to August 2019, the movement of passengers at national airports decreased by 39.9% and the movement of freight and mail reduced by 5.2%.

Between **January and August 2021**, there was a decrease of 9.2% in the number of passengers handled at national airports compared with the same period of 2020 (-67.1% in the same period of 2020; +7.1% in the same period of 2019). Compared to the same period of 2019, the reduction was 70.1%.

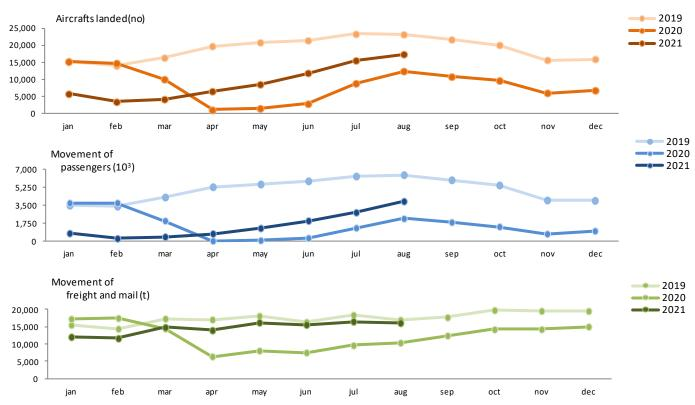
Between January and August 2021, France was the main country of origin and destination of flights, followed, with a significantly smaller volume of passengers, by the United Kingdom and Germany.

In **August 2021**, 17.4 thousand commercial aircrafts landed at national airports, corresponding to 3.9 million passengers (embarked, disembarked and direct transits) and the movement of 16.1 thousand tonnes of freight and mail (recording growths of 39.9%, 76.3% and 55.3%, compared to August 2020, respectively). This month reached the highest values of aircrafts landed and movement of passengers since the beginning of the COVID-19 pandemic crisis.

Compared to August 2019, there were variations of -25.0% in the number of aircraft landed, -39.9% in the movement of passengers and -5.2% in the movement of freight and mail (-33.2%, -55.8% and -10.3% in July 2021 compared to the same month in 2019, by the same order).

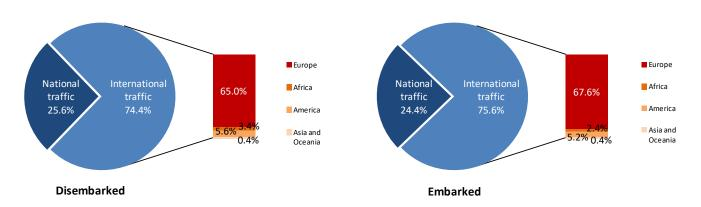






Considering the total number of passengers disembarked at national airports in **August 2021**, 74.4% corresponded to international traffic (76.4% in the same period last year), the majority coming from airports located at the European continent (65.0%). Regarding embarked passengers, 75.6% corresponded to international traffic (77.2% in the same period last year), with the main destination being airports located at the European continent (67.6%).

Figure 2 – Proportion of passengers disembarked and embarked at national airports by nature of traffic – August 2021





Comparing the number of aircrafts landed and the number of passengers daily disembarked between January and July 2021 with the same period of 2020, in the second half of March, which, in year-on-year terms, coincides with the beginning of the restrictions adopted at the airspace level due to the COVID-19 pandemic, specifically in the last days of this month, there is an inversion of the trend with a growth of both indicators, and remained during the following months. After the second half of May there was a significant increase, with an upward trend being maintained in the following months. In August 2021, an average of 60 thousand passengers disembarked daily at national airports (35 thousand in August 2020).

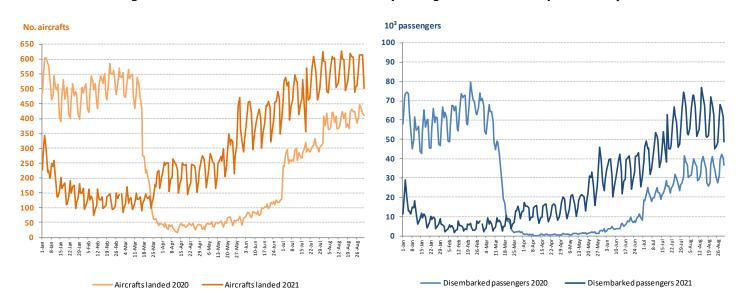


Figure 3 - Aircrafts landed and disembarked passengers at national airports - daily

Between **January and August 2021**, there was a decrease of 9.2% in the number of passengers handled at national airports compared with the same period of 2020 (-67.1% in the same period of 2020; +7.1% in the same period of 2019). Compared to the same period of 2019, the reduction was 70.1%.

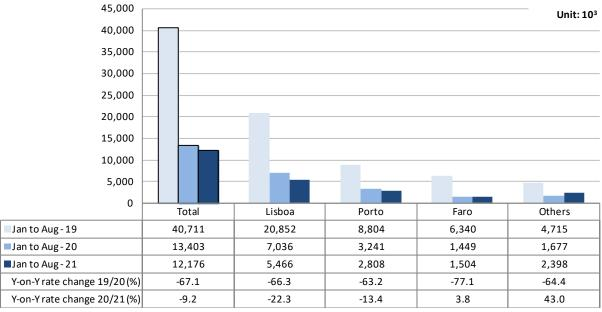
In this period, the movement of passengers in Lisboa airport corresponded to 44.9% of total handled passengers (5.5 million) and decreased by 22.3%. In the opposite direction, Faro airport registered an increase in the movement of passengers in this period (1.5 million; +3.8%), although is still far from the recorded value in the same period in 2019 (6.3 million passengers, representing a decrease of 76.3%).







Figure 4 – Movement of passengers at national airports



Considering the volume of passengers disembarked and embarked on international flights between **January and August 2021**, France was the main country of origin and destination of flights, recording decreases of -5.3% in the number of disembarked passengers and -8.2% in the number of embarked passengers compared to the same period of 2020. With a significantly smaller volume of disembarked and embarked passengers, the United Kingdom came in second position and Germany in the third position.

Figure 5 - Three main countries of origin and destination of flights with passengers at national airports

		Country of	Jan to Aug - 2021	
1	Ranking	origin	Passengers	Y-on-Y growth
		(of the flight)	disembarked (10³)	rate (%)
	1	France	983.5	-5.3
	2	United Kingdom	529.3	-34.4
	3	Germany	426.4	-29.8

	Country of destination (of the flight)	Jan to Aug - 2021	
Ranking		Passengers embarked (10 ³)	Y-on-Y growth rate (%)
1	France	936.6	-8.2
2	United Kingdom	482.3	-38.9
3	Germany	396.9	-36.4

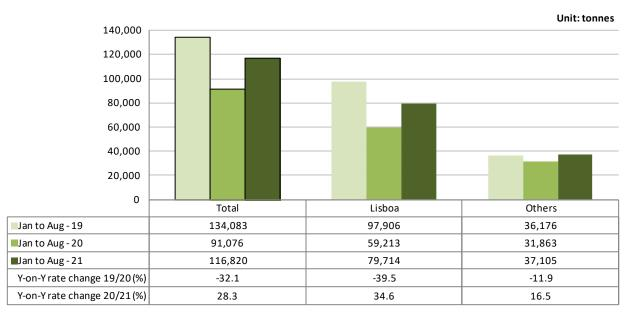
Between January and August 2021, there was an increase of 28.3% in freight and mail handled at national airports (-32.1% in 2020). Compared to the same period in 2019, there was a decrease of 12.9%. The movement of freight and mail at Lisboa airport represented 68.2% of the total, corresponding to 79.7 thousand tonnes (+34.6% compared with the same period of the previous year). The aggregate of other airports increased by 16.5%.







Figure 6 - Freight and mail movement at national airports



EXPLANATORY NOTES

In this Press Release the following statistical data are used:

2019: definitive results;

2020: provisional results;

2021: January to August preliminary results.

Main national airports (considered in this Press Release as national airports): Lisboa, Porto, Faro, Ponta Delgada, Funchal, Porto Santo, Beja, Horta, Flores, Santa Maria, Terceira (Lajes), Pico, Graciosa, São Jorge, Corvo, Portimão, Bragança, Cascais and Viseu.

Note: Vila Real remains closed.

Sources: Airports and airfields survey (ANAC/ANA/Statistics Portugal)

MAIN CONCEPTS:

Commercial aviation - Air transport flight performed for the public transport of passengers, freight or mail, for remuneration and for hire. **Commercial air traffic -** Movement of aircrafts, passengers, freight and mail in commercial aviation.

Monthly indicators at Statistics Portugal portal:

Aircrafts landed (No.) in airports by Geographic localization, Type of traffic and Nature of traffic; Monthly

Aircrafts landed (No.) in airports by Continent of origin; Monthly

Aircrafts unglued (No.) in airports by Geographic localization, Type of traffic and Nature of traffic; Monthly

Disembarked passengers (No.) in airports by Geographic localization, Type of traffic and Nature of traffic; Monthly

Disembarked passengers (No.) in Airports by Continent of origin; Monthly

Embarked passengers (No.) in airports by Geographic localization, Type of traffic and Nature of traffic; Monthly

Embarked passengers (No.) in airports by Destination continent; Monthly

Passengers in direct transit (No.) in airports by Geographic localization, Type of traffic and Nature of traffic; Monthly

Disembarked load (t) in airports by Geographic localization, Type of traffic and Nature of traffic; Monthly

Embarked load (t) in airports by Geographic localization, Type of traffic and Nature of traffic; Monthly

Disembarked mail (t) in airports by Geographic localization, Type of traffic and Nature of traffic; Monthly

Embarked mail (t) in airports by Geographic localization, Type of traffic and Nature of traffic; Monthly

Next Press Release "Air Transport Flash Statistics": November 19, 2021

Next Press Release "Transport activities" (3rd Q 2021): December 3, 2021